

15TH-18TH
DEC

STARTING FROM DELHI

RIDE CONTENTS

Ride Highlight

KTM Experts

Day-wise Itinerary

Ride Clicks

Inclusion

Exclusion

Rules & Guidelines

Covid-19 Guidelines

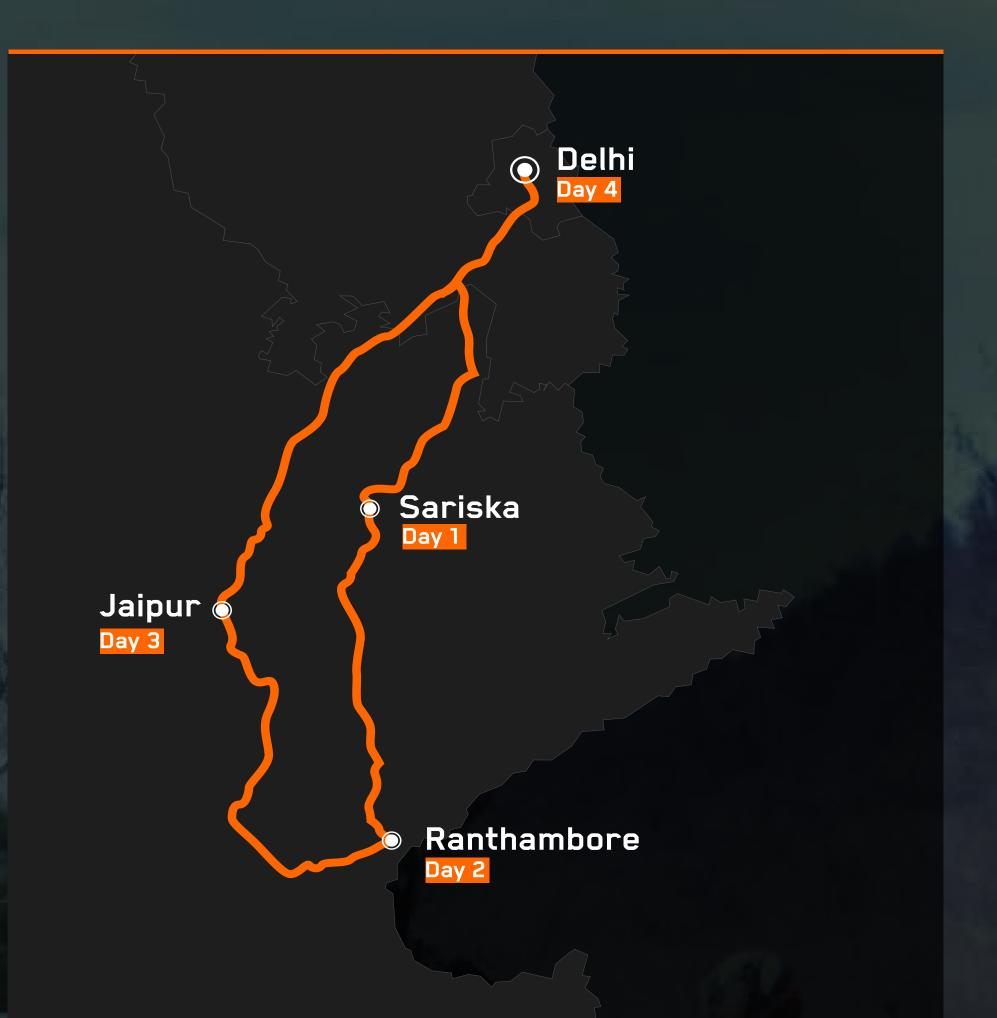
Essentials

Prepare Your Bike

Recommended Gear

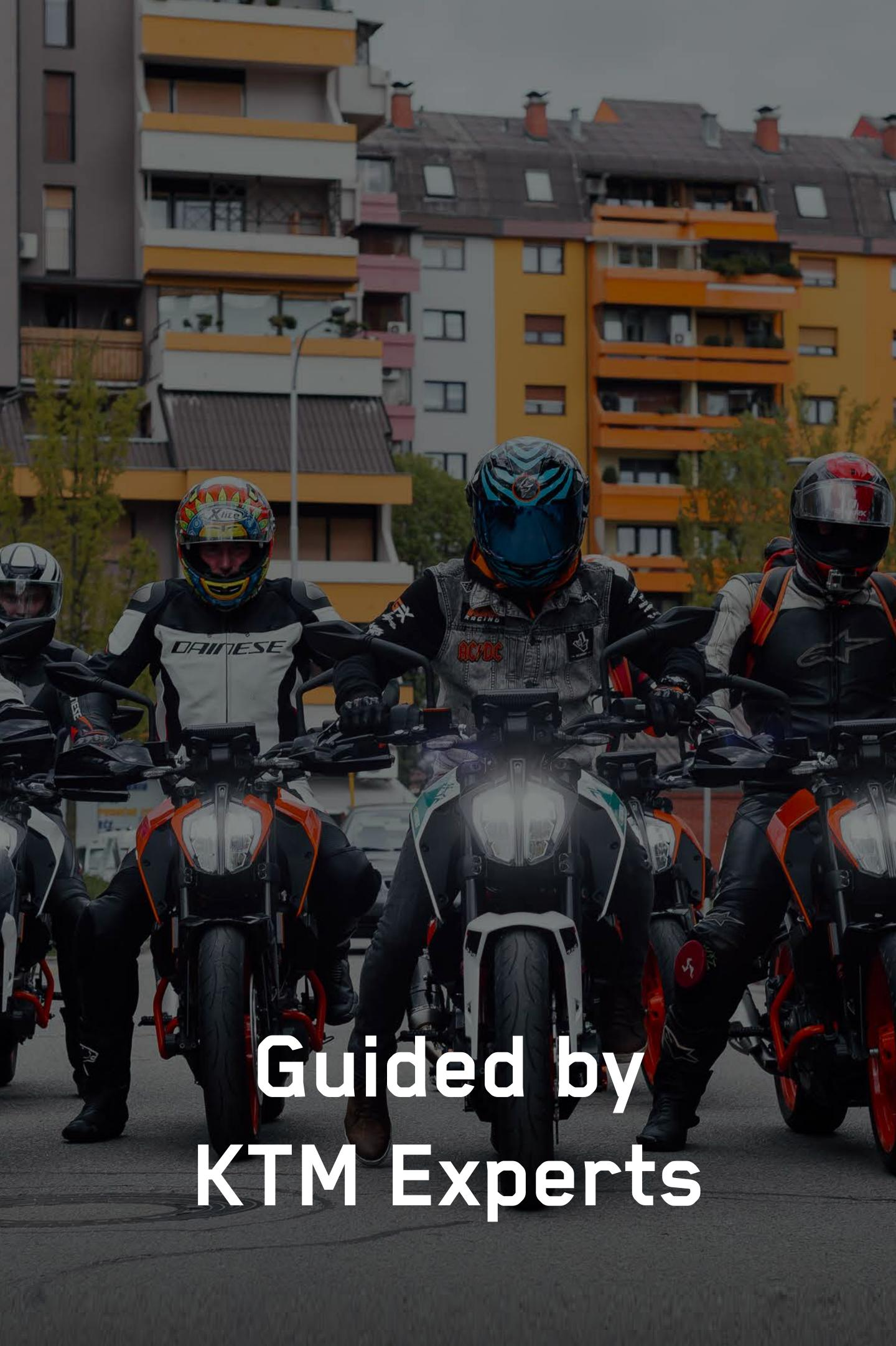
Emergency Contact Details





- A unique ride that takes us to the home of India's big cat, the Tiger. A ride that that will take you away from the hassle of our busy lives and into the domain of the Tiger.
 - Ride through the charming back-road villages as you make your way to Ranthambore
 - Visit majestic forts and ride by serene lakes
 - Experience the eerie delights of the world's most haunted fort – Bhangarh fort





PRO-XP RANTHAMBORE POWER RIDE



Delhi » Sariska

Once we leave Delhi, we will be on the National highway and then divert on to the State highway. Before entering Sariska, we will be riding through about 20 kms of forest roads

- » A dynamic ride from Manesar to Sariska
- » Ride along the edge of Sariska Tiger Reserve
- » Ride to Neelkanth Mahadev temple

200_{km}











Sariska » Ranthambore

Enjoy the eerie delights of one of India's most haunted places.

Visit Bhangarh Fort

Ride on State highways back to Ranthambhore

160 km







Ranthambore » Jaipur


Post a visit to Ranthambore, we ride across beautiful villages of Rajasthan to reach the pink city of Jaipur.

- >>> Visit the Ranthambore Fort
- >> Stay at the magnificent Jaipur

180 km







Jaipur » Delhi

Ride through the twisty roads to Nahargarh fort, which stands on the edge of the Aravalli hills.

- Visit the Nahargarh Fort,
 'The Abode of Tigers'
- » Ride back to Delhi via National Highway

270_{km}















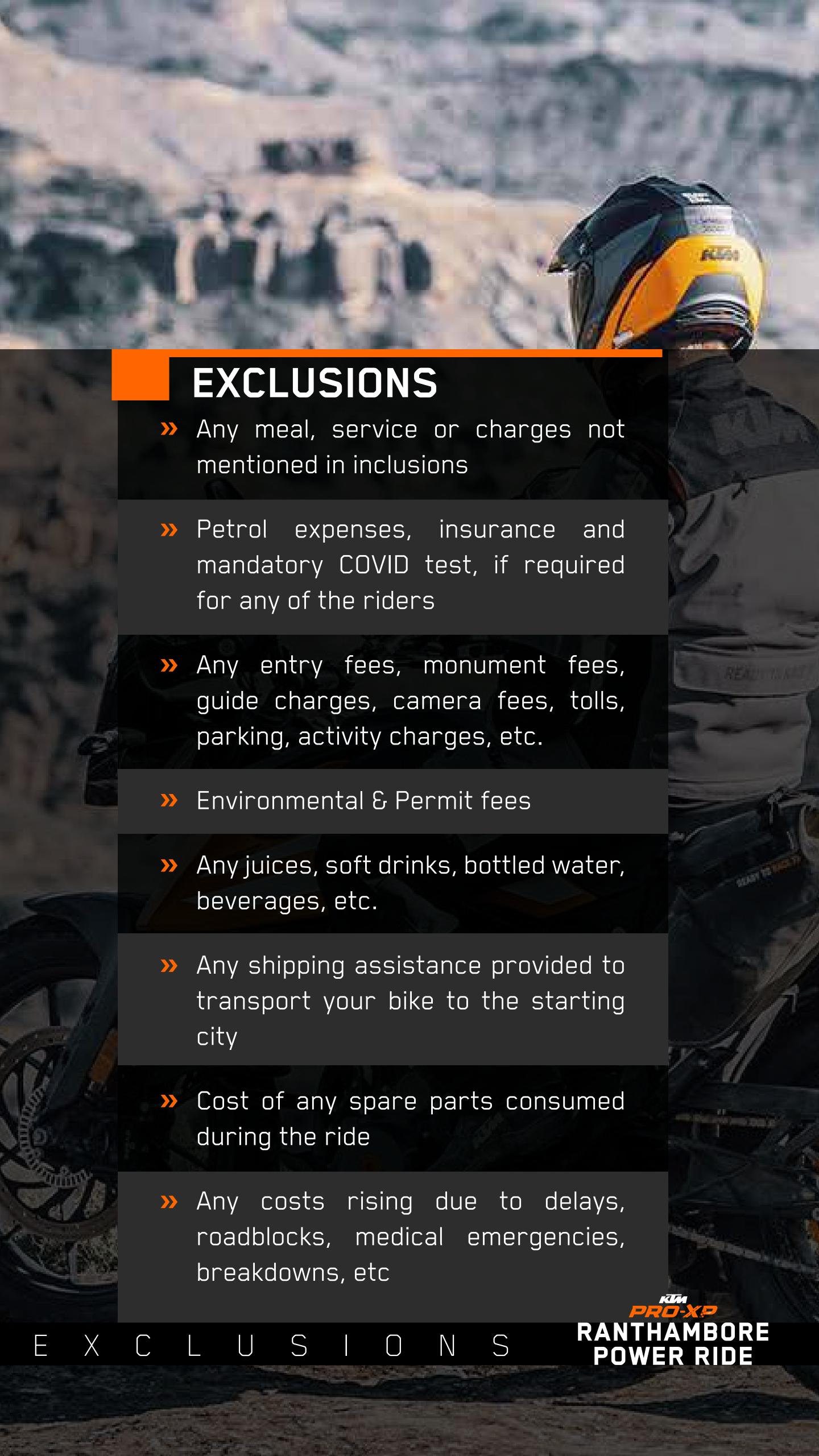




KVA PRO-XP



- Accommodation on double/triple -sharing basis in campsite / guesthouse / hotel depending on the availability
- >>> 3 meals on all tour days- starting from breakfast on day 1 till the last day of the ride. Morning & Evening tea / coffee is also included
- One motorbike mechanic in case of any breakdown
- >>> First Aid Box and a paramedic to administer basic first aid
- Services of a Tour Manager to coordinate logistics



Follow all rules and regulations of the ride and the Pilot Rider. They are for your and fellow riders' safety.

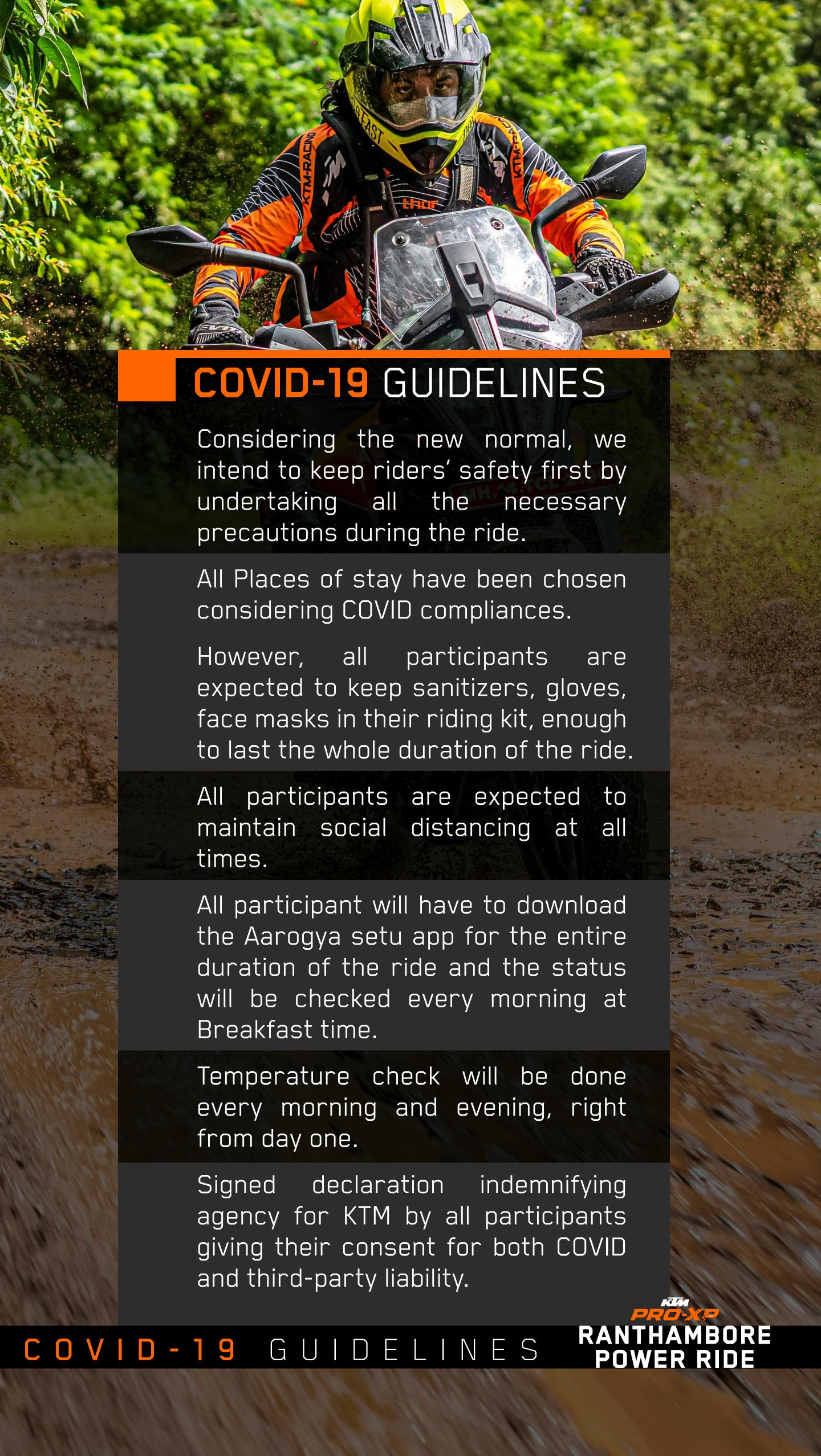
- Riding gear We recommend every rider should have at least the basic safety gears such as right size helmets, riding jackets, hand gloves, riding pants / knee guards, protective footwear, etc. Riders will not be allowed to ride in shorts, track pants, or sleeveless vests at any time during the entire ride.
- >>> Zero tolerance Riders who have bad motorcycle attitude, ego issues or under the influence of any kind of alcohol or drugs during/ beginning of the ride will not be allowed.
- >> The Expert rider will be conducting alcohol tests every morning as per the routine. Failing to meet the requirements will result in the Expert rider expelling you from the ride immediately.

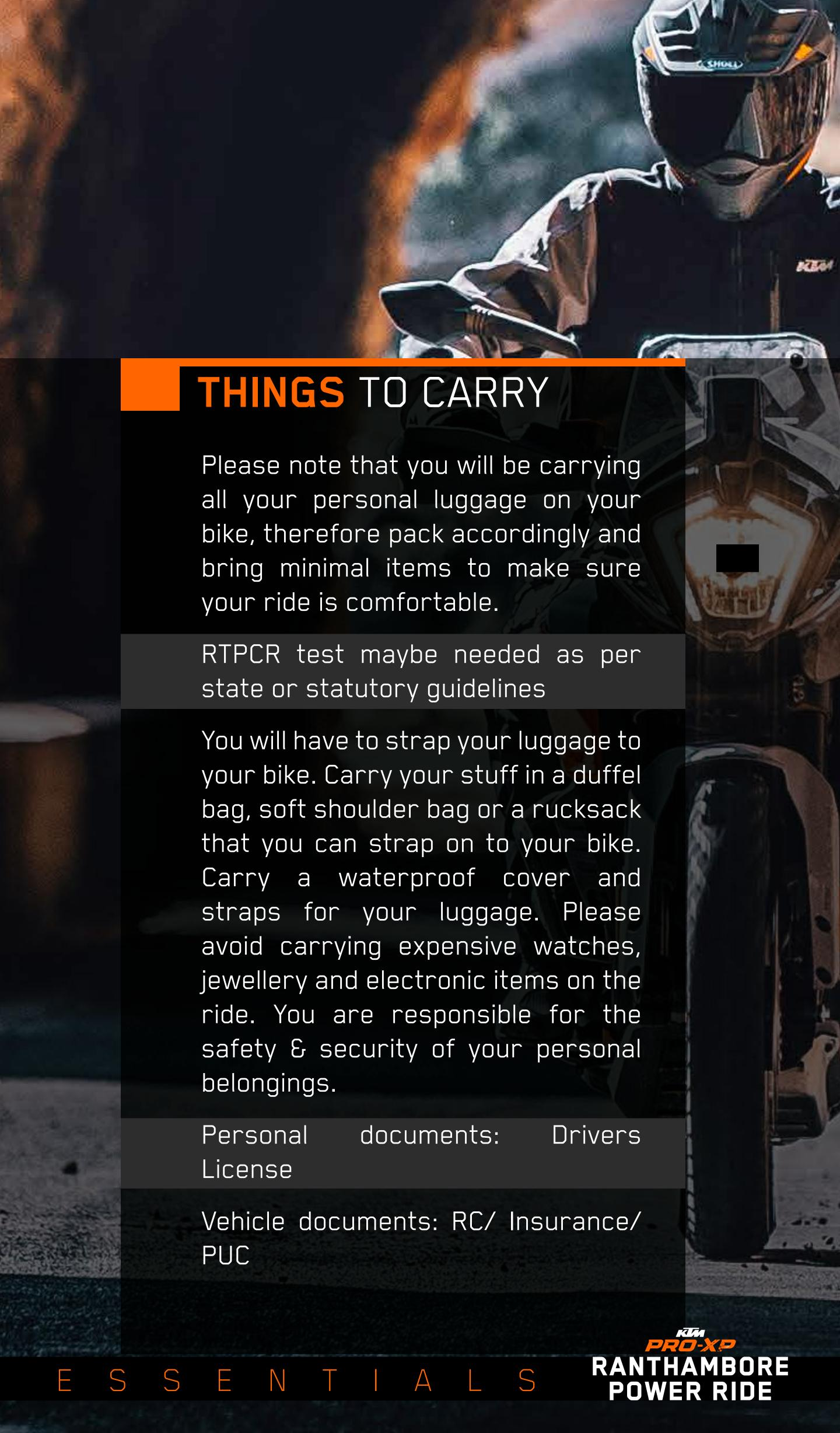
- Riding Formation Always follow the riding formation and guidelines laid by Road Captain. Each rider must maintain strict discipline when it comes to riding formation and riding speeds.
- >>> Traffic Laws Follow all the traffic laws. Breaking of any traffic law will not be tolerated. If a rider is caught by any of the traffic cops for breaking traffic laws, he / she will be responsible for it and must handle that situation by himself / herself.
- >>> No Stunts Performing bike stunts will not be allowed while on the group rides.
- >>> Communicate Always communicate through signals with your Pilot rider, or any of the fellow riders just in case you are facing any kind of riding problems or any kind of health issues during the ride.
- Documents Please maintain all the necessary documents of your bike such as Vehicle Registration Certificate (RC card), Insurance Certificate and valid Driving License.



- Maintenance Get your bike serviced in time, go for a short ride and ensure your bike is as fit as you for the travel to avoid unwanted interruptions to you and our fellow riders.
- Fuel Always fill up your tank before the ride so we don't want have to stop unnecessarily for fuel on the way and cause delays.
- » No Mobile Usage Riders are not allowed to use electronic devices such a mobile phones, cameras, video cameras, while they are on the ride.
- » First Aid Kit Always carry your personal first aid kit along with you while coming on the ride. This is for your own safety as the Pilot rider may be unaware of your medical conditions & appropriate medications.
- » Necessity Always carry hard cash along on the ride. There may be many places where there may not be any ATM available and there may be many places where people don't accept digital forms of payments.

- Acceptance Always be ready to face all kinds of weather conditions, including rains while you are on ride. So, it is better to carry your raincoat, luggage cover, or your winter coat as well.
- Changes There may be last moment changes as well in the plan or in the route depending on the few unavoidable situations.
- Remember to Carry One set of extra comfortable clothes, a water bottle, some healthy snacks and a small hand towel.
- >>> Enjoy Enjoy every bit of the ride with a relaxed mind, never try to be in a hurry.





THINGS TO CARRY

Personal clothing, if needed - Light t-shirts, Trousers, Light fleece jacket, Small light weight towel, Cap/hat, Comfortable shoes / floaters for off-the-bike wear, Insulated water bottle and/or hydration pack, sunglasses with UV protection and ability to cut the glare, spare pair of socks

Personal toiletries, sunscreen lotion, lip balm

A small First-Aid kit and Medicines, any specific medication you may require, torch / flashlight (with extra batteries)

COVID Safety Kit; Face masks, gloves, sanitizers etc

Basic tool repair ki, extra bungee cords/ luggage locking belts

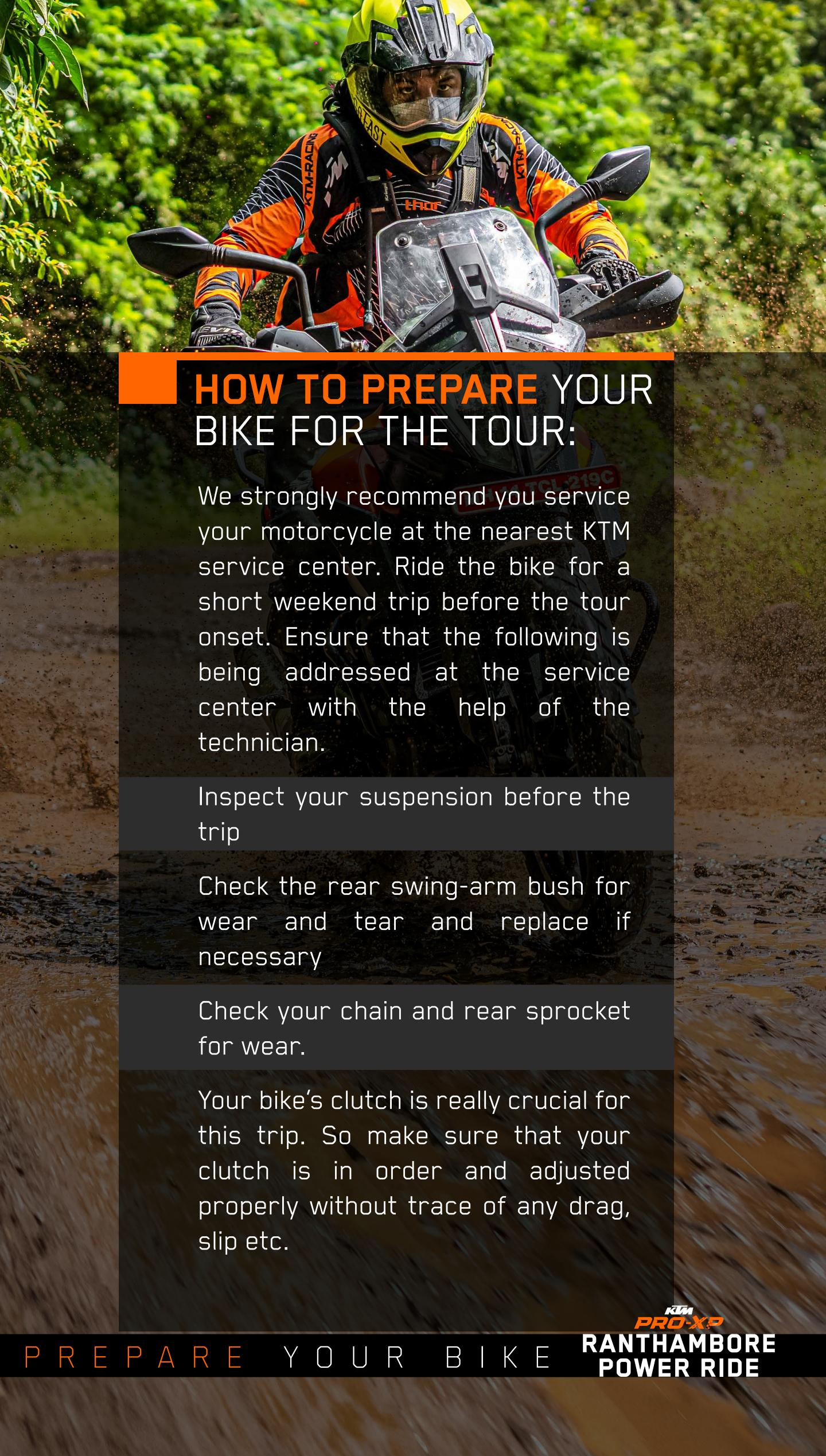
Piece of rope, spare key of your bike

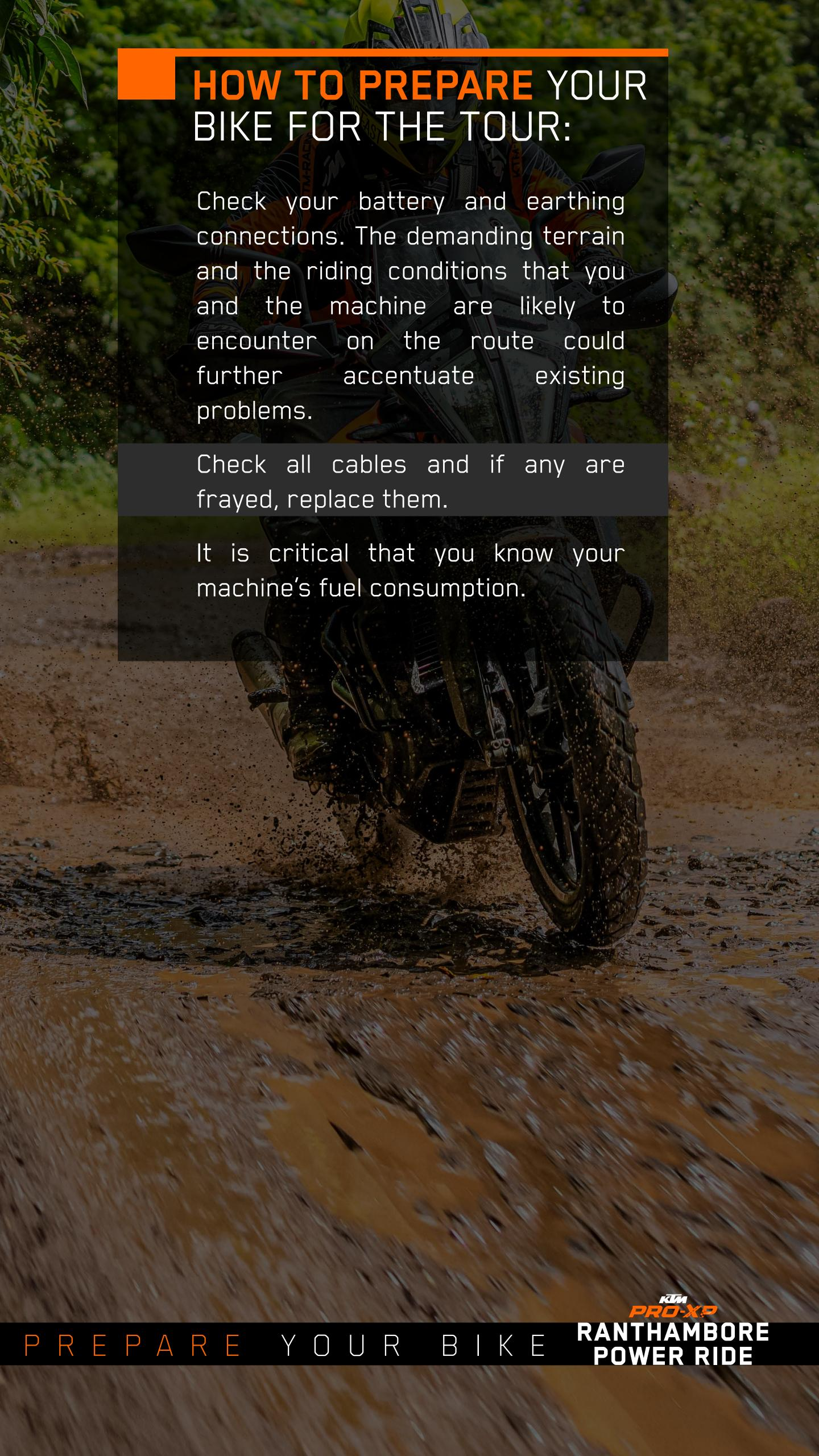
High energy snacks

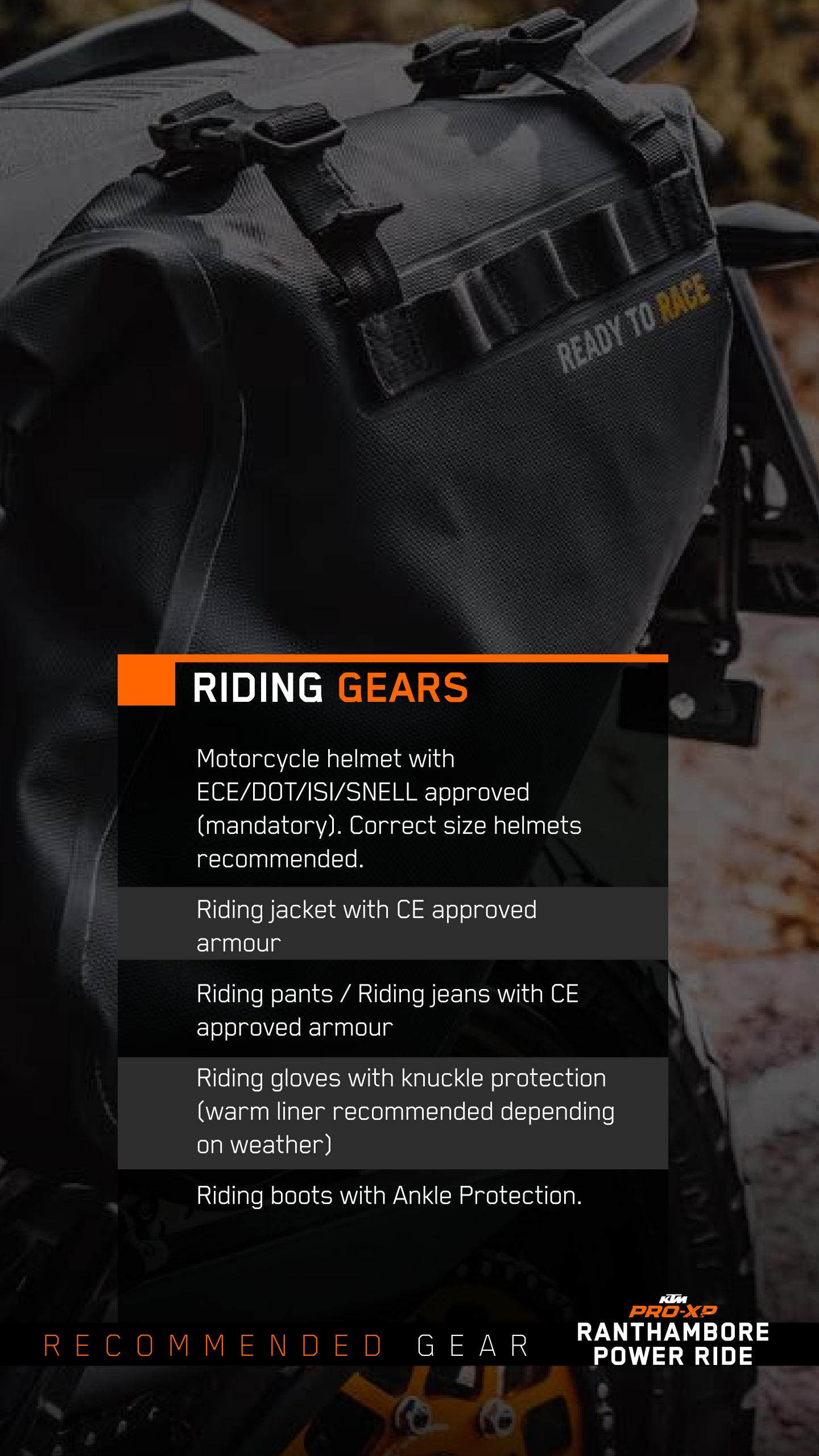
Waterproof pouches for securing electronic items

Spare spectacles, glass cleaning solution.

Light warmers and rain protection wear.







EMERGENCY CONTACT NUMBERS



Tour Operator:		
KTM Expert:		
KTM Team:		
Service ASM:		
Name	AMM	Number
Name	RCM	Number
Ambulance Person:		
Mechanic:		
Hotel:		
Hotel 1	Name	Number
Hotel 2	Name	Number
Hotel 3	Name	Number

